Liquidity Transfers and Business day schedules CLM & RTGS

Disclaimer: this OnePager 1.0 is based on the frequently asked questions to give you general information. It will be updated if necessary.

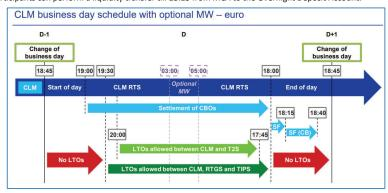
• CLM Business Day Schedule:

18:00 End of day in CLM starts.

18:15 Cut-off for the use of standing facilities (for participants). This is postponed by 15 minutes on the last business day of the minimum reserve maintenance period.

18:40 Cut-off for the use of standing facilities (by central banks). This is until ECMS go-live.

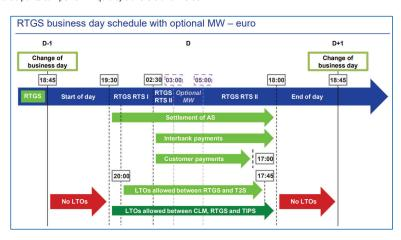
T2 participants can perform a liquidity transfer till 18:15 from MCA to the Overnight Deposit Account.



• RTGS Business Day Schedule:

18:00 End of day in RTGS starts.

T2 participants can perform liquidity transfers until 18:00.



T2-T2S Consolidated PROD environment



Immediate liquidity transfer combinations from CLM service perspective:

- A liquidity transfer between MCA and Overnight Deposit Account is possible until 18:15 for participants and 18:40 for central banks
- For other combinations see figure 25 in UDFS CLM on page 120 T2 User Detailed Functional Specifications R2023.JUN - Central Liquidity Management (CLM) (europa.eu)

• Liquidity transfer combinations from RTGS service perspective:

- A liquidity transfer between RTGS DCA and Overnight Deposit Account is possible until 18:00.
- A liquidity transfer between RTGS DCA and another RTGS DCA is possible within a defined Liquidity Transfer Group.

		Debit Account									
		RTGS	RTGS sub-	RTGS CB	AS technical		CLM CB	Overnight deposit	TIPS		T2S CB
	RTGS DCA	DCA X ¹	account X ⁴	Account X ^{2;3}	account X ⁶	MCA X ³	Account X ^{2;3}	account	Account	T2S DCA	Account
	RTGS sub- account	X ⁴		X4		х	x	_	х	x -	x -
	RTGS CB Account	X ^{2;3}	X ⁴	X ³	X ₆	X ^{2;3}	X3	-	×	x	х
	AS technical account	X ^{6;7}	x	X6		_		_		_	
ccount	MCA	X ^{3,5}	x	X ^{2;3}	N/A	N/A	N/A	N/A	N/A	N/A	N/A
Credit Account	CLM CB Account	X ^{2;3}	х	X ³	N/A	N/A	N/A	N/A	N/A	N/A	N/A
	Overnight deposit account	×	×	x	N/A	N/A	N/A	N/A	N/A	N/A	N/A
	TIPS Account	х	х	х	N/A	N/A	N/A	N/A	N/A	N/A	N/A
	T2S DCA	х	X -	х	N/A	N/A	N/A	N/A	N/A	N/A	N/A
	T2S CB Account	х	X-	х	N/A	N/A	N/A	N/A	N/A	N/A	N/A
	ice liquidity transfers										
N/A r	ice liquidity transfers not applicable in RTG option is not availabl	s									

lease note the following details for the mentioned liquidity transfer combinations in the figure above:

The combination is only possible within a defined Liquidity Transfer Group.

For rule-based liquidity transfers, the combination refers to RTGS DCAs/MCAs belonging to a central bank modelled as party of party type "payment bank"

Includes rule-based liquidity transfers.

Includes automated liquidity transfers

6. This liquidity transfer order cannot be submitted via a Liquidity Credit Transfer (cant.050). The sirciliary system may only submit it via AST ransferinfinitation (pain.999). A submission of the AST ransferinfinitation (pain.999) by the RTGS Account Holder in not poss. This liquidity transfer order cannot be submitted via a Liquidity Credit Transfer (CORE and COV) [pass.009]. Ball with code word "SB (AS Settlement Procedure D).
(AS Settlement Procedure D).

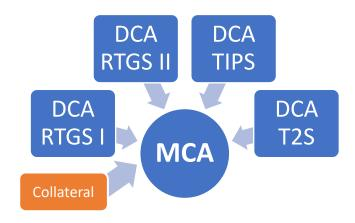
Relevant documents:

- <u>Information Guide for TARGET participants:</u> ECB website → Payments and Markets → Target Services → Participation/Registration → Supporting documents → Info guide <u>For professional use (europa.eu)</u>
- <u>Liquidity Transfer Account Type Combinations:</u> ECB website → Payments and Markets → Target Services → Project Phase → Knowledge based repository → Excel overviews of Liquidity Transfer Account Type Combinations https://www.ecb.europa.eu/paym/target/consolidation/profuse/shared/pdf/Explainer Liquidity Transfers.en.xls ×
- UDFS CLM and RTGS



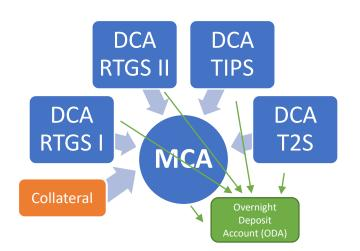
Basic set up

- 1 Main Cash Account (MCA)
- 4 RTGS DCAs
- Collateral: credit line



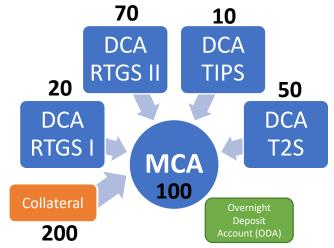
Before 18:00

You can transfer from both RTGS DCAs and/or MCA to your Overnight Deposit Account (ODA).



An example

- Suppose minimum reserve is 50 and see other amounts in various cash accounts
- There is 100 in MCA. Taking minimum reserve into account: 100 50 = 50 leftover in MCA
- All RTGS accounts: RTGS | 20 + RTGS || 70 + DCA TIPS 10 + DCA T2S 50 = 150
- Leftover MCA 50 + total RTGS DCAs 150 = 200 can be transferred to the Overnight Deposit Account.



Between 18:00 - 18:15

- Now you can only transfer from your MCA to your Overnight Deposit Account (ODA).
- If you transfer now 200 from your MCA, then your MCA will become **100 200 = -100 but marginal lending is out of the question** because an amount of 150 is available in the other DCAs. The remaining 50 for minimum reserve is in place.

